The High-Security Series

HS336-ADA | HS348-ADA

Manual or Electronic Passage Gate | Interior & Exterior Application





The Truly "Custom" ADA Gate:

Our HS336-ADA is our ADA solution to perimeter security. This self-closing, heavy duty swing gate provides a wheelchair accessible 36" passage width (with an overall width of 43.375"), or the HS348 (with an overall width of 55.375"). It's low voltage strike lock can be used mechanically or electronically depending on your needs. It features our hinging system that only requires 5ft. pounds of opening force. It is available in all of our standard finishes including stainless steel (304 or 316), carbon steel with powder coating, or hotdipped galvanized, to match our turnstiles perfectly. Your choice of standard vertical bars or reach prevention mesh allows for a custom experience. A treadplate walkway adds additional rigidity and helps in preventing installation mishaps.






Panic hardware, guard and mesh should be used for Free Exit situations.

Panic bar not available without mesh.







HS348-ADA galvanized gate and turnstile



We're the #1 Choice of Top Architects, **Security Pros and Engineers**

powder coat or galvanized.

For more than 30 years, Controlled Access has been the globally trusted name in pedestrian control equipment. Made in Ohio and shipped worldwide, we are the first choice of leading architects, facility managers, security consultants, and engineers. Whether your project requires high security full-height turnstiles, waist high units, or matching ADA accessible gates, Controlled Access is the secure choice. We're experienced in access control systems, from card readers to biometric scanning, to give you the power to control access.

Standard powder coating color selections:



60% Gloss

(aka Vulcan Black)

Geiger Black II RAL 9003





RAL 1013





Aluminum







Green



RAL 8028 Brown



PH: 330.273.6185 | Fax: 330.273.4468 Toll-Free Ph: 800.942.0829 | Toll-Free Fax: 800.942.0828

> E-mail: sales@controlledaccess.com www.controlledaccess.com

The High-Security Series

HS336-ADA | HS348-ADA

Manual or Electronic Passage Gate | Interior & Exterior Application



Applications:

Ideal for controlling orderly flow of foot traffic in both indoor and outdoor settings (matching gate to our High-Security Full-Height Single and Tandem Turnstiles)

Available Finishes:

- · Hot dipped galvanized carbon steel
- Carbon steel with powder coating (standard color is black/ other colors available upon request)
- Our signature 304 stainless steel, No. 4 satin finish
- For any outdoor or wet indoor application, you must order Galvanized, PC OVER GALV, or stainless (preferably 316). We do not warranty any "PC only" product that is placed in wet environments.

Design & Construction:

- Designed for secure operation with aesthetics in mind
- Featuring fully welded exterior components
- · Minimal exposed hardware
- Heavy gauge materials meeting ASTM standards

Installation Methods:

- · Core drilling of frame posts (preferred)
- 1/2" concrete anchors from tread plate (requires removing core legs from frame)

Operation:

- Field reversible electronic strike (24VDC) can be set to lock or open on power failure
- Gate can also be unlocked with no power by configuring the strike fail lock and using a key
- Gate automatically swings closed with standard hydraulic door closer
- Voltage for electronic strike can be taken from nearby turnstile power supply
- · Opening force: 5ft. lbs.

Options:

- Panic bar (-ms only)
- Magnetic lock (replaces strike)
- Motorized gate opener for interior applications only (requires 110VAC, adds 3" to overall height of gate)
- Push buttons (wired or wireless)
- Variable passage widths (up to 40"); or you can choose our 48" option
- Additional options available upon request

Dimensions:

HS336-ADA/HS348-ADA

Size of opening (pedestrian clearance):

- HS336-ADA 36" (914.4mm)
- HS348-ADA 48" (1219.2mm)

Frame:

• 2" X 3" (50.8mm X 76.2mm) 11 gauge box tubing

Swing Gate:

• 2" X 2" (50.8mm X 50.8mm) 11 gauge box tubing

Exterior Height:

•91" (2311.4mm)

Interior Height:

•87.812" (2230.4mm)

Available Door Filler Materials:

- •1 1/2" Diameter 14 gauge (38.1mm)
- 1 3/4" Diameter 14 gauge (44.4mm) (HD Model) (16 gauge on stainless models)
- 3/4" #9 Expanded Metal Mesh (Flattened) (MS-Mesh Model)
- * Dimensions are subject to change without notice

Standard Hardware:

Door Closer:

· Locinox Mammoth 180

Deadlatch:

• Adams Rite 4510 Series with 31/32" Backset

Strike:

· Adams Rite 7100 Series Electronic Strike, 24VDC

Cylinder:

- Schlage C keyway standard
- SFIC available

Optional Hardware:

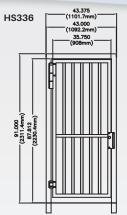
Door Opener:

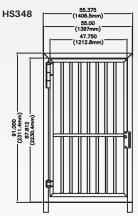
• Norton 5730 Low Energy Operator, Aluminum

Push to Exit Panic Bar:

- · Adams Rite 8400 Exit Device, Aluminum
- We can source additional custom hardware choices. Please provide your required specs for a quotation.

Matching Full-Height Turnstiles Available in Single (HS427-S, HS430-S, HS439-S, HS448-S) and Tandem (HS427-T, HS430-T) Designs.





Warranty:

Units are warranted against defects in materials and workmanship for a period of one year from date of delivery. See warranty information for specific details.

Electrical Specifications:

UL Listed Electronic Strike: Input Voltage: 24VDC Input Current: 170 mA

Standards and Codes:

Austenitic stainless steel: ASTM A240, A249, A276

Hot rolled steel: AISI C-1020, AISI C-1018

Hot dipped galvanizing: ASTM A-143, ASTM A-153-80

All fasteners provided meet IFI ANSI/ ASME Fastener Standards

American Welding Society (AWS) Standard D 1.1



Controlled Access, Inc. is certified by Advantage International Registrar to be an ISO 9001:2015 company



PH: 330.273.6185 | Fax: 330.273.4468 Toll-Free Ph: 800.942.0829 | Toll-Free Fax: 800.942.0828

E-mail: sales@controlledaccess.com www.controlledaccess.com